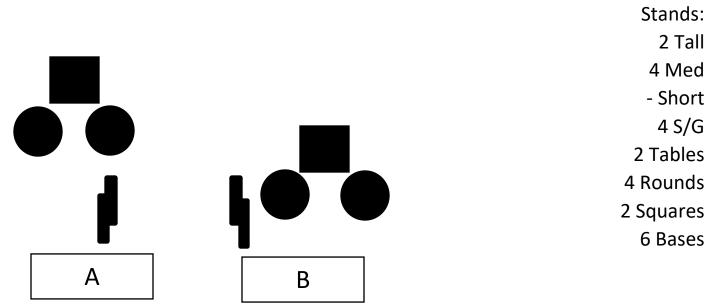
Stage 1, 2, 3 -- 10 Pistol Holstered, 10 Rifle, 2+ Shotgun – Staged safely.



Stage 1:

Shooter may start at either position. Touching gun of choice (not lifting).

Must use both positions. Firearm of Choice.

When ready say "Shoot the Middle Guy Twice!"

ATB: If at "A" shoot a continuous nevada sweep for 10 rounds DOUBLE tapping the middle target. May start on either end.

If at at "B" with the pistols, use the same instructions as with Rifle. Holster

Engage Shotgun Targets from "A" and "B" until down. (Two from each position.)

Stage 2:

Shooter may start at either position. SASS default (Hands at side, standing strait up) Must use both positions. Firearm of Choice. When ready say: **"Five Per Side".**

ATB: If with Rifle, alternate 5 rounds on the **LEFT** two targets, then alternate 5 rounds on the **RIGHT** two targets. If at "B" with pistols repeat rifle instuctions.

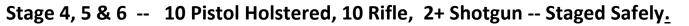
Engage Shotgun Targets from "A" and "B" until down. (Two from each position.)

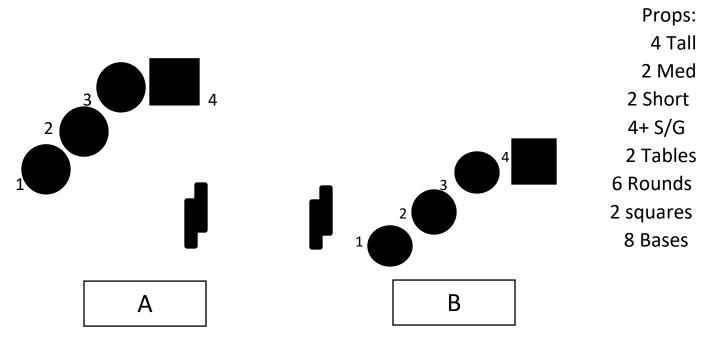
Stage 3:

Shooter may start at either position. Gabby Hayes/High Surrender (Hands higher than head). When ready say **"I want to be in the TOP THREE!"**

ATB: Do a 1, 3, 1 sweep from either direction. Then repeat for a total of 10 rounds. A dirty sweep is okay. If at "B" with pistols repeat rifle instuctions.

Engage Shotgun Targets from "A" and "B" until down. (Two from each position.)





Stage 4:

Shooter may start at either position. SASS default (Hands at side, standing strait up.) When ready say: "Let's Play Solitaire".

ATB: With Rifle shoot a Solitaire Sweep: (1, 2, 3, 4, 1, 2, 3, 1, 2, 1).

If at "B" with pistols repeat rifle instuctions.

Engage Shotgun Targets from "A" and "B" until down. (Two from each position.)

Stage 5:

Shooter may start at either position. Hands on Pistol Belt.

When ready say "The IRS is after Lawrence Welk!".

ATB: If at "A" shoot an IRS (Lawrence Welk) sweep starting on the **LEFT.** (i.e. 1, 2, 2, 3, 3, 3, 4,4,4,4)

If at "B" with Pistols repeat Rifle instuctions.

Engage Shotgun Targets from "A" and "B" until down. (Two from each position.)

Stage 6:

Shooter may start at either position. Hands **FLAT** on Table.

When ready shooter says "Shoot the LAST man Twice

ATB: If at "A" from the LEFT, single tap sweep the first 3 targets and then DOUBLE tap the Square. Repeat.

If at "B" with **Pistols** same instructions as Rifle.

Engage Shotgun Targets from "A" and "B" until down. (Two from each position.)